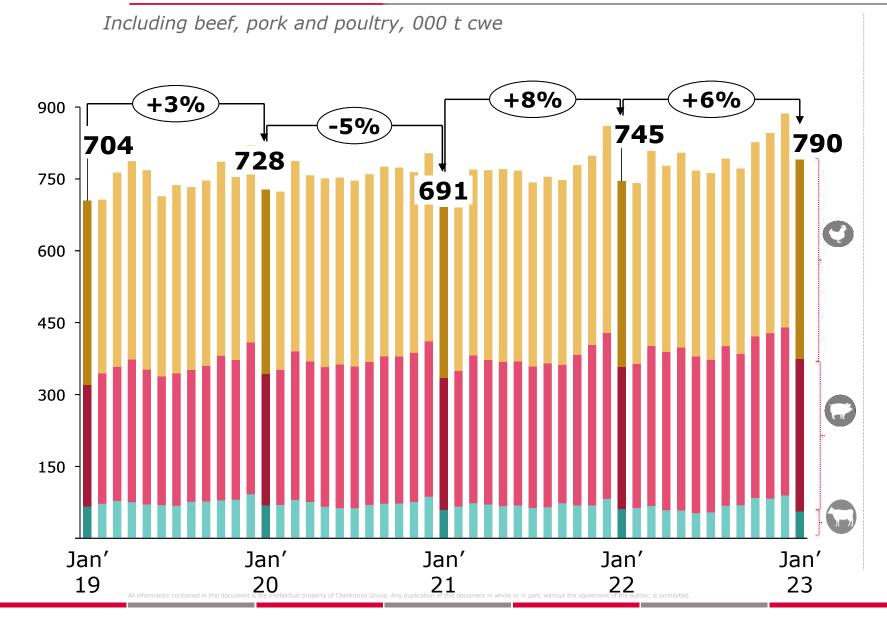
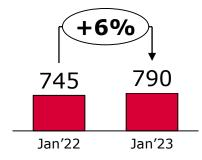
Industrial Meat Supply INDEX

IMS Index -Cherkizovo Group Analytics

January 2023

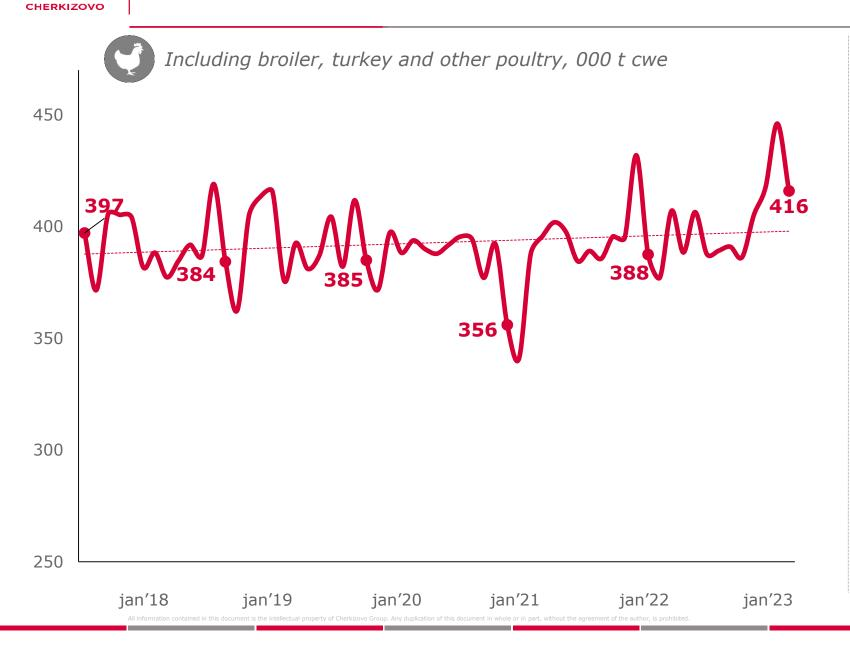
Cherkizovo Index - industrial meat supply (IMS) in Russia

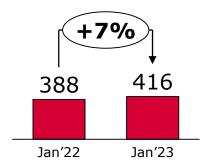




- Industrial Meat Supply Index (IMS) increased by 6% in January (all changes in percent are yearon- year in this presentation)
- Poultry and pork supply increased, beef supply decreased

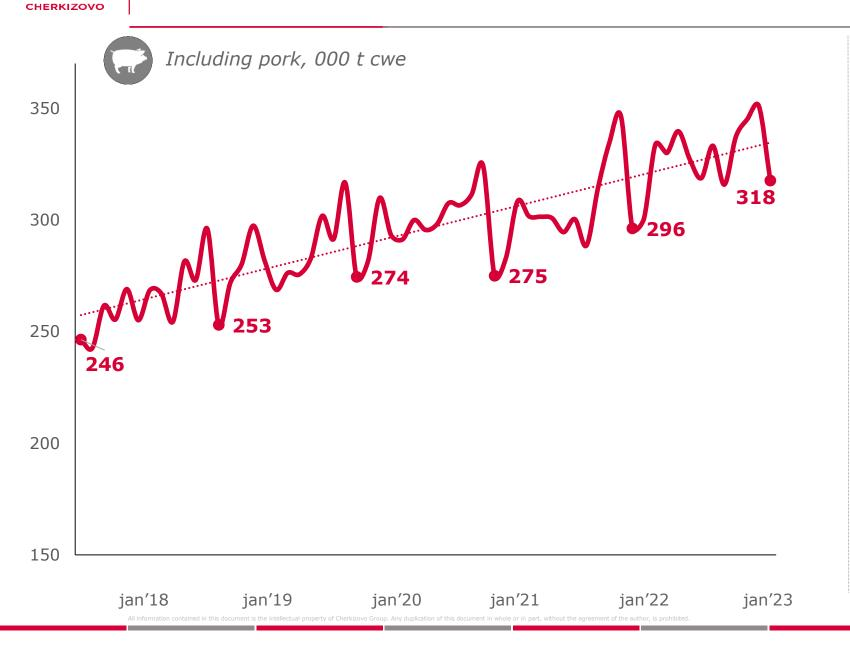
IMS Cherkizovo Index - poultry

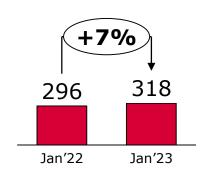




 In January the index grow up 7%. Production increased by 5%. Import rose by 39%. Export declined by 6%

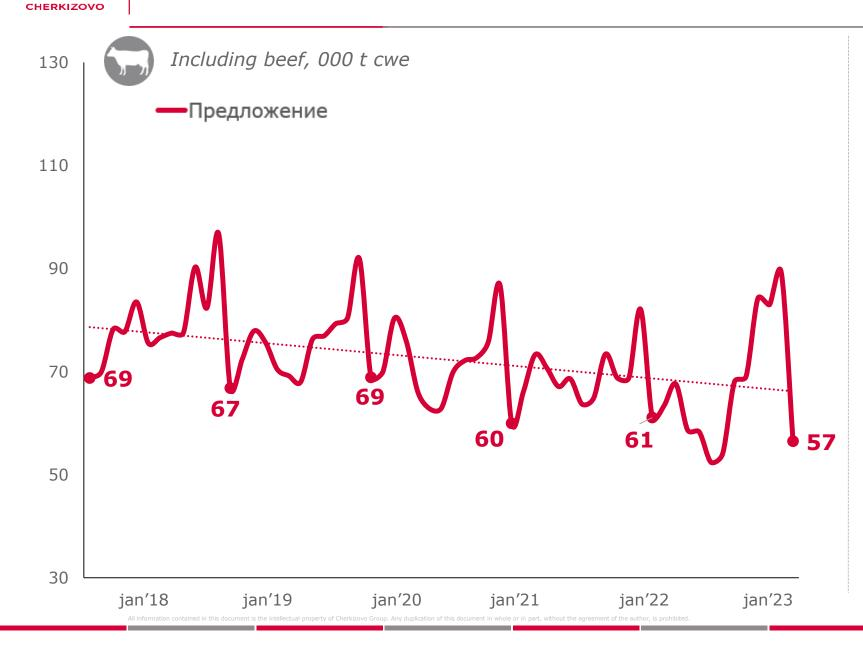
IMS Cherkizovo Index - pork

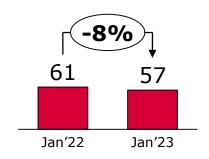




 In January the index increased by 7%. Production grow up 10%. Import decreased by 100%. Export rose by 55%

IMS Cherkizovo Index - beef





 In January IMS beef Index decreased by 8%. Production increased by 3%. Import declined by 34%. Export felt down (-22%)



- IMS Indexes are calculated by Cherkizovo Group (Cherkizovo) for informational purposes only. In Cherkizovo's analysts opinion, they are important for understanding market dynamics but are not intended as investment advice.
- Industrial Supply of Meat includes industrial production, import and export of meat. Official statistics are used in calculation. Live and product weights are converted to carcass weight. Some exported meat parts are excluded from calculation as by-products.
- The exact formulas of the Indexes should be considered as Cherkizovo's intellectual property and are not public.
- The Indexes may be adjusted retrospectively as the input data may be recalculated by Federal State Statistics Service. Apart from that, insignificant percentages (<1%) of the indexes are estimated as there is no official information on the date of publication.